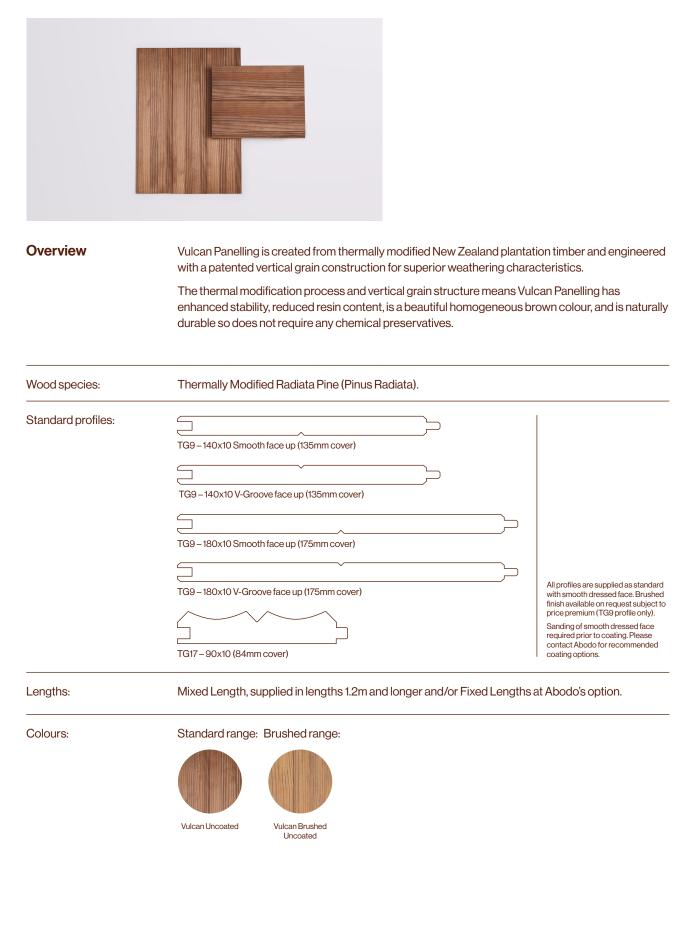


Vulcan Panelling



ABODO

Vulcan Panelling

Product specifications

Name:	Abodo Vulcan Panelling.
Quality:	Select Grade/Front face and edges virtually free of any defects but with one edge knot and one
	small face defect allowed per piece in 20% of boards only. Back side with some defects allowed.
Substrate colour:	Chocolate brown. (Timber will weather to grey unless a pigmented coating is applied and maintained).
Finish:	Smooth dressed face. Brushed finish available optionally on request.
Durability:	Thermally modified – INTENZ Thermowood 230 degrees schedule. No chemical preservatives used. Field tested at SCION, Rotorua. Suitable for uses described in NZS3602:2003 Table 2A
	'Requirements for wood-based building to achieve a 15 year durability performance Members exposed to exterior weather conditions and dampness'. Durability Class 1 (EN350-1), Class 2 above ground (AS5604).
Insect attack:	Thermally modified pine is resistant to most wood boring insects but is not always resistant to termites. Preservative treatment is required for termite zones.
Intended use:	Interior panelling, soffit lining, furniture.
Fire:	Group 3 or Group 1S using intumescent coating system.
Serviceable life:	30 years or more when maintained according to manufacturer's recommendations.
Warranty:	15 years against fungal decay (subject to terms and conditions).
Moisture content:	Approx. 7% MC (+/-2%) at time of dispatch.
Construction:	Laminated with vertical grain orientation.
Glue:	New generation polyurethane adhesive- VOC, solvent and formaldehyde free Exterior Type 1- AS/NZS4364. Approved for Service Class 3 (exposed exterior applications).
Expected dimensional	Width expansion approx 2%, length expansion approx 0.25%, thickness expansion approx 2.5%
change in structure:	(from 7%MC to fibre saturation -variation will occur between boards).
Density:	~420kg/m3.
Hardness:	Low (2.5kN Janka).
Weight:	TG9-2.5kg/m2.TG17-7.1kg/m2.
Thermal properties:	~0.011 W/(mK).
Compatibility:	Vulcan has little or no corrosiveness on metals and can be placed in contact with most building materials Normal PVA, PU, MUF glues and RF resins can be used.
Coating:	Vulcan will take most stains, penetrating oils, paints, polyurethanes and varnishes well, though uptake of coating is generally higher than normal. Smooth dressed faces must be thoroughly sanded with 120 grit sand paper prior to application of coating. For exterior applications with limited weather exposure only e.g. soffits, the front face and edges must be finished with an exterior coating system. For soffits Abodo Protector - Hybrid may be used. For interior applications such as ceilings and walls, film forming or high solids coatings e.g. Abodo Protector - Hybrid, hard wax oil, acrylic or polyurethane are recommended only. Please contact Abodo for further advice on specific application.
Certification:	FSC®-certified mixed, No.: SGS-COC-004944.
	Declare Certified – Red List Free.
EPD:	S-P-01543.
Product handling	 Timber and accessories must be kept clean dry, under cover and out of the weather prior to installation. Timber must be stored horizontally on bearers at least 100mm off the ground. Extra care must be taken during installation so as not to damage the factory finish of the boards. Wear dust mask, eye protection when cutting timber. Timber may disposed of as mulch, landfill or burnt. Wear gloves when handling to avoid marking the timber surface and to protect against splinters. Timber framing must be in accordance with NZS3604. Allow boards to acclimatise on site prior to installation.

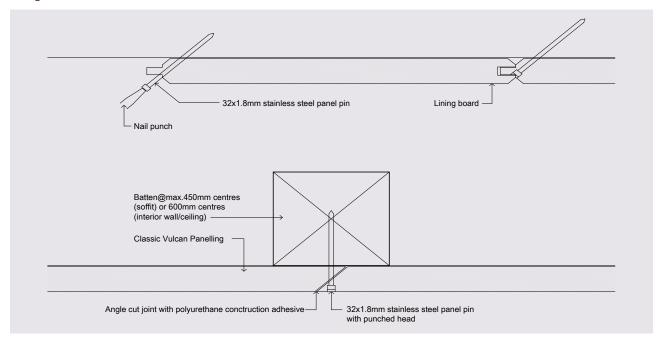
(a ABODO

Vulcan Panelling

Fixing overview

- Lining should not be installed if higher than 16% MC.
- Fix boards onto battens spaced at maximum 450mm centres for soffits, or maximum 600mm centres for interior walls/ceilings.
- Apply a bead of exterior polyure thane construction adhesive to each batten.
- Secret nail boards at a 45 degree angle into the tongue with one 32mm x 1.8mm stainless steel panel pin (hand driven or mechanically driven) per batten. For TG17 use 40mm fixing length.
- Face fix final board and punch nail head.
- Fixings at ends of boards must be must be pre-drilled before applying the fastener.
- Mitre join butt ends over battens only face fixing with one nail through the join, use adhesive sealant in the gap.
- Use finishing mouldings where lining meets cladding, doors or windows.
- Faces must be thoroughly sanded with 120 grit sand paper prior to application of coating.

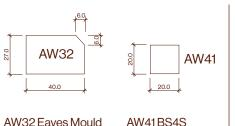
Fixing details:



Maintenance

- Wash down as needed with gentle detergent, warm water and soft cloth.
- Re-coat as required to maintain the integrity of the surface coating.

Mouldings:



Mouldings supplied as standard with light band sawn faces.



Vulcan Panelling

Accessories

Abodo Protector - Hybrid, 500ml sample bottles, 4L, 10, 200L:



- **P** +6492490100
- E info@abodo.co.nz
- W abodo.co.nz